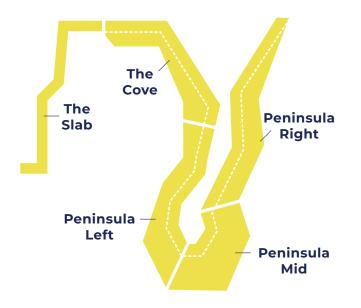
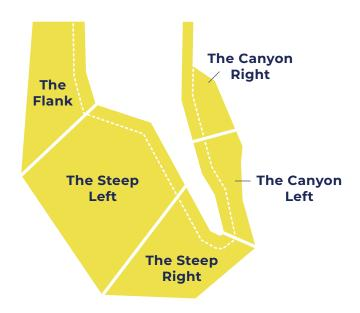


setting schedule

routes







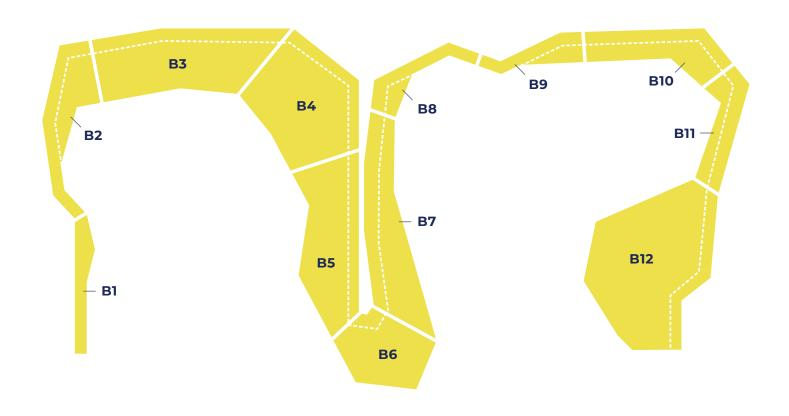
OF SETTERS

This map reflects the general plan for what areas of the gym will be reset throughout each week. Daily setting operations are subject to change based on unforeseen impacts and immediate needs in the gym.



setting schedule

boulders



DATE	LOCATION	# OF SETTERS	DATE	LOCATION	# OF SETTERS